ELECTRIC ARTICULATING BOOM LIFTS

AB18EJ (AB600EJ)

Compliant with CE/EAC standards

PRODUCT HIGHLIGHTS

Outstanding Strength Both Indoors and Outdoors

- Smooth off-road and quiet indoor and out door operation
- 4WD, 40% gradeability
- Standard active oscillation, excellent terrain-ability

Excellent Performance, Safety and Reliability

- Smart display for easy machine status and fault diagnosis
- Auxiliary power system
- Rexroth controller comply with ISO13849 standard

Comfortable and Efficient

- The main boom and secondly boom are equipped with angle sensors, to automatically reduce speed and act as a buffer
- Proportional steering speed reduction technology, for safer driving with no platform acceleration

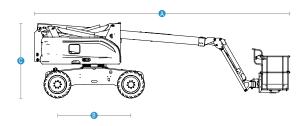


Standard Features		
Active oscillating function	5-in display screen	4WD × 2WS
Proportional control with 3 joysticks	Automotive-grade sleeves for all pipes	Emergency lowering system
Hydraulic platform leveling	Max tilt rating to 5°	Weighing system
Tilt protection system	Horn & buzzer	Emergency stop system
Flashing beacon	Footswitch	Fault diagnosis system
Foam-filled non-marking tires	2.44 m (8') platform	Manual storage box
	Options & Accessories	
AC power to platform	Solid tires	1.45m (4'9") platform
1.83 m (6') work platform	1.83 m (8')/2.44 m (8') platform with swinging gate	Platform work light
Secondary guarding device	Overhead anti-collision device	Glazier kit(for platform with swinging gate)
Telematics-ready connector	Half mesh (for platform with swinging gate)	

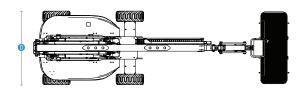


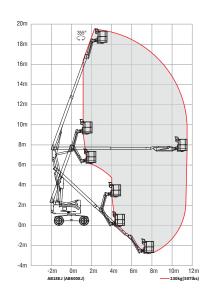
ELECTRIC ARTICULATING BOOM LIFTS AB18EJ (AB600EJ) Compliant with CE/EAC standards

Model	AB18EJ (AB600EJ)	
Di	mensions	
Max Platform Height	18.2 m (59'8.5")	
Max Working Height	20.2 m (66'3")	
Max Horizontal Reach	11.5 m (37'9")	
Max Up and Over Clearance	7.5 m (24'7")	
A Stowed Length	8.7 m (28'6.5")	
B Stowed Width	2.49 m (8'2")	
C Stowed Height	2.56 m (8'4.8")	
Stowed Length (Transport)	8.7 m (28'6.5")	
Stowed Width (Transport)	2.49 m (8'2")	
Stowed Height (Transport)	2.56 m (8'4.8")	
D Wheelbase	2.49 m (8'2")	
Ground Clearance	0.46 m (1'6")	
Platform Size (L×W×H)	2.44 m×0.91 m×1.1 m (8'×3'×3'7")	
Performance		
Max Platform Capacity	230 kg (507 lbs)	
Max Platform Occupants	2 Persons	
Drive Speed (Stowed)	0~4.8 km/h (3 mph)	
Drive Speed (Raised) $0\sim1.1\mathrm{km/h}$ (0.68 mph)		
Gradeability	40%	
Turntable Rotation	355°/Non-continuous	
Platform Rotation	180°	
Tilt Rating	5°	
Turning Radius (Inside/Outside)	2.4 m/5.55 m (7'10.5"/18'2.5")	
Turntable Tail-Swing	0.8 m (2'7.5")	
Max Allowable Side Force	400 N (90 lbf)	
Max Allowable Wind Speed	12.5 m/s (28 mph)	
Tire Spec/Type	355/55D625 Foam-filled	
Power		
Engine	4WD×2WS	
Battery (Number × Voltage, Capacity)	48 V, 390 Ah (lead acid battery)	
Control Volte	12V DC	
Hydraulic Tank Capacity	70L (15.4 gal (UK)/18.5 gal (US))	
	Weight	
Weight	8,300 kg (18,298 lbs)	



Standards Compliance





CE/EAC